
## QX-870



### QX-870: At a Glance

- · Scans/second: 300 to 1400
- · Read Range: 1 to 30" (25 to 762 mm)
- Optional Embedded Ethernet TCP/IP & EtherNet/IP
- · IP65 Enclosure



ESP® Easy Setup Program: Single-point software solution provides quick and easy setup and configuration of all Omron Microscan readers.



EZ Button: This performs reader setup and configuration with no computer required.



Visible Indicators: Performance indicators include "good read" green flash and LEDs.



Sweeping Raster: This programmable feature enables the reader for multiple symbols at varying distances and locations.



QX Platform: Quick Connect system and X-Mode technology combine to provide simple connectivity, networking, and high performance decoding.

For more information on this product, visit www.microscan.com.

#### QX-870: Available Codes

Linear



Stacked



PDF417



# Industrial Raster Laser Scanner

The QX-870 laser scanner partners the latest technologies in barcode reading and connectivity into an easy to use solution for barcode track, trace and control applications. Simple to set up and deploy, it features a programmable sweeping raster to read multiple codes, in varying locations, even if they are damaged or misaligned.

With plug and play setup and the most aggressive decode algorithms available, the QX-870 an ideal laser scanner for any industrial application.



#### **Quick Connect System**

- M12 connectors and cordsets
- ·Plug and play setup
- Single or multi-scanner solutions

#### X-Mode Technology

- Decodes damaged, poorly printed, or misaligned codes
- Ensures high read rates and throughput

#### **High Performance**

Aggressive decoding capabilities allow reliable reading of barcodes out to 30" (762 mm), at up to a 10" (254 mm) beam width.

#### Intelligent Raster

In addition to sweep angle and speed controls, the QX-870 features a programmable raster with intelligent auto framing technology. Advanced software will automatically frame the raster height and width of the laser to match the barcode, allowing selective targeting of codes within a single read cycle.

#### **Ethernet Protocols**

The QX-870 includes optional embedded Ethernet TCP/IP and EtherNet/IP for high speed communication.

#### **Application Examples**

- Any industrial environment from light to heavy duty
- Automotive assembly
- Packaging and sortation
- Electronics production
- · Embedded within machinery

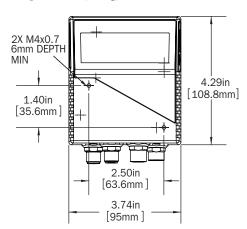


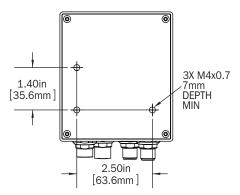
#### QX-870 INDUSTRIAL RASTER LASER SCANNER

#### SPECIFICATIONS AND OPTIONS

#### **MECHANICAL**

Height: 4.29" (109 mm) Width 3.74" (95 mm) **Depth:** 1.76" (45 mm) Weight: 16 oz. (453 g)





#### **ENVIRONMENTAL**

Enclosure: IP65 rated

Operating Temperature: 0° to 50° C

(32° to 122° F)

Storage Temperature: -50° to 75° C

(-58° to 167° F)

**Humidity:** Up to 90% (non-condensing)

#### **FMISSIONS**

Heavy Industrial: EN 61000-6-2:2005 Radiated Emissions: EN 55022:2006

Class A 30-1000 MHz

Conducted Emissions: EN 55022:2006

Class A .15-30 MHz

#### **COMMUNICATION INTERFACE**

Interface: RS-232/422/485 and/or Ethernet

#### **SYMBOLOGIES**

Standard: Code 39, Codabar, Code 93, Interleaved 2 of 5, Code 128, PDF417, Micro PDF417, Pharmacode, UPC, GS1 Databar Applications Standard: UCC/EAN-128, AIAG

#### **LASER LIGHT**

Type: Laser diode Output Wavelength: 655 nm nominal



Operating Life: 50,000 hours @ 25° C Safety Class: Visible laser: Class 2

#### **ELECTRICAL**

Power Requirement: 10-28 VDC, 200 mV p-p max ripple, 270mA at 24 VDC (typ.)

#### READ RANGES<sup>1</sup>

#### **LOW DENSITY RANGE DATA**

I	Narrow-bar-width	Read Range
I	.0075" (0.191 mm)	10 to 12" (254 to 305 mm)
ı	.010" (0.254 mm)	7 to 15" (178 to 381 mm)
ı	.015" (0.381 mm)	6 to 19" (152 to 483 mm)
I	.020" (0.508 mm)	5 to 22" (127 to 558 mm)
	.040" (1.02 mm)	4 to 30" (102 to 762 mm)

#### MEDIUM DENSITY RANGE DATA

١	.0075" (0.191 mm)	2.5 to 5.5" (64 to 140 mm)
١	.010" (0.254 mm)	1.5 to 7.0" (38 to 178 mm)
	.015" (0.381 mm)	1.5 to 8.5" (38 to 216 mm)
	.020" (0.508 mm)	1.5 to 11" (38 to 280 mm)
	.030" (0.762 mm)	1.0 to 12" (25 to 304 mm)

#### **HIGH DENSITY RANGE DATA**

.0033" (0.084 mm)	Call Omron Microscan
.005" (0.127 mm)	4 to 5.0" (102 to 127 mm)
.0075" (0.191 mm)	3.5 to 6.75" (89 to 171 mm)
.010" (0.254 mm)	3.25 to 8" (82 to 203 mm)
.015" (0.381 mm)	3.25 to 9" (82 to 228 mm)

<sup>1</sup>Ranges based on a Grade A. Code 39 label, at 500 scans per second.

#### **SCANNING PARAMETERS**

Mirror Type: Rotating, 10-faceted Scan Rate: Adjustable from 300 to 1400 scans/sec; default is 500 scans/sec Scan Width Angle: Typically 60° Pitch: ±50° max. Skew: ±40° max. Label Contrast: 25% min. absolute dark to light differential at 655 nm wavelength

#### Raster Mirror Performance:

Raster sweep angle	Maximum sweeps per second
1°-10°	80
11°-20°	60
21°-34° (max.)	40
35°-36° (max.)	20

#### **PROTOCOLS**

Point-to-Point, Point-to-Point w/RTS/CTS, Point-to-Point w/XON/XOFF, Point-to-Point w/RTS/CTS & XON/XOFF, Multidrop, Daisy Chain, User-Defined Multidrop, Ethernet TCP/IP, EtherNet/IP

## PIN ASSIGNMENTS<sup>2</sup> Connector A (Serial)

#### M12 12-pin plug:

FIII /	ASSIGNMENT
9	Host RxD
10	Host TxD
2	Power
7	Ground
1	Trigger
8	Input Common
3	Default
4	New Master
5	Output 1
11	Output 2
6	Output 3
12	Output Common

Pin Assignment			
		9	TxD/RTS
		10	RxD/CTS
		2	Power
		7	Ground
		1	Trigger
		8	Input Common
		3	Terminated
		4	Input 1
		5	422/485 TxD (+)
		11	422/485 TxD (-)
		6	422/485 RxD (+)
		12	422/485 RxD (-)

Connector B (Serial)

M12 12-pin socket:

#### Connector P/M (Serial) M12 12-pin plug:

#### Pin Assignment

9	N/C
10	N/C
2	Power
7	Ground
1	N/C
8	N/C
3	N/C
4	N/C
5	422/485 TxD (+)
11	422/485 TxD (-)
6	422/485 RxD (+)
12	422/485 RxD (-)

2Note: Detailed connector pinout information is available in the User's Manual.

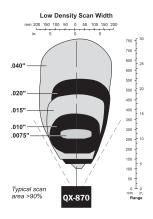
2	Power
7	Ground
1	Trigger
8	Input Common
3	Terminated
4	Input 1
5	422/485 TxD (+)
11	422/485 TxD (-)
6	422/485 RxD (+)
12	422/485 RxD (-)

#### **Connector B (Ethernet)** M12 8-pin socket:

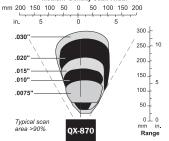
Pin Assignment		
1	Terminated	
2	Terminated	
3	Terminated	
4	TX (-)	
5	RX (+)	
6	TX (+)	
7	Terminated	
8	RX (-)	

#### Connector T (Trigger) M12 4-pin socket:


PIN	Assignment
1	Power
2	Trigger
3	Ground
4	Input Common



#### Medium Density Scan Width



#### High Density Scan Width



Note: Data subject to change

## DISCRETE I/O

Input 1/Trigger/New Master: Bi-directional optoisolated 4.5-28V rated (13 mA at 24 VDC) Outputs (1, 2 & 3): Optoisolated, 1–28V rated, ( $I_{\rm CE}$  <100 mA at 24 VDC, current limited by user)

#### **QMS CERTIFICATION**

www.microscan.com/quality

©2018 Omron Microscan Systems, Inc. SP056L-EN-0418 Read Range and other performance data is determined using high quality Grade A symbols per ISO/IEC 15415 and ISO/IEC 15416 in a 25° C environment For application-specific Read Range results, testing should be performed with symbols used in the actual application. Omron Microscan Applications
Engineering is available to assist with evaluations. Results may vary depending on symbol quality. Warranty-For current warranty information on this product, please visit www.microscan.com/warranty.





www.microscan.com